Nov. 1878. Nov. 1878. Marles W. Carter J. Wait District District Nº 3. Nº3. . New London Windham County. County. 1 Rocklyn 139 181 11 New London 645 190 93 Ashford 152 142 1 Nowich 1160 1683 85 1 1 1 Canterbury 174 112 1 Bozrah 72 89 1 Chaplin 68 79 Colchester 303 202 37 Castford 98 123 Cast Syme 174 108 Mampton 55 95 Franklin 62 87 Killingly 299 1197 28 Hiswolds 215 256 6 271 315 9 1 Mainfield Molon 404 502 8 Somfret Lebanon! 40 128 101 203 1 157 357 6 Putnam Lednard/ 125 155 1 Sectland 72 78 11 Lisbon 83 74 Sterling 97 57 5 Lyme Shompson 90 243 10 Montville 213 207 12 North Stonington 197 209 2 Old Lynne 1414 132 1 122 115 Voluntown 521 566 32 Windham Preston Woodstock. 132 271 7 288 174 2 Salem 64 76 3 2487 3359 110 1 1 1 1 Sprague 198 78 Der 7569 5873 Rep Stonington 437 626 12 Waterforde 197 222 5182 5873 264 1 1 2 1 [Connecticut State Archives, RG 6, Certified Voting Records, Vol. 34 Image courtesy of the Connecticut State Library] 24873359 110 / 1 / 5082-58732641121

Nov. 1878. District No.4.	Mudnich W. Buggerhof.	Fuderick Quiles .	fames S. Saylor.	A. Mogens	S. J. Walnum	Ambrow S. Rosed	M. J. Reck.	Hudevick Ruggenhaft	V. M. I Druggerhoff	I. M. Winggenhoff	Winggerhoff "	Mill Souplar	I. H. Ruggerhoff	Oliver Hoyh	F. Muller					T)	istri No		
Fairfield County			5										-	ins.	110	12 As	Nr.			Lite	hfiel	d Conn	ity.
		1947	672	6	11					2.00		-										ild	
Danbury	604	900	211			5	- /												1			amste	
Bethel		263															-	1				hem	
Brookfield					1								1.4									water	
Darien		173												2					+		dna		
Gaston		142				2			1	* 2											e	ook	
Fairfield		371													1					6	nnw	all	
Ineenwich		693							-									•	-	G	she	n	
Muntington	196	247	18					2		-			-		-		1			M	ann	nton	
Montoe		160	1	2	4						5	123								A	ent		
New Canaan	6	284															1		-	11	lon	1	
Mew Fairfield	104	39	11						1993			-					1		1	1		intford	
Mewtown		176																	4- -			ilfora	
nouvalk	816	1026	226			3		1	3	1	1	Sel.							-	1a	The	anaar	N
Redding	159	189	4								1	1			-		138				1-20	K	
Ridgefield	176	241	14									1									6 1	uth	
Sherman	69	141						-				-	11				-		1		oxbu	1	
Stamford	737	869	107						2		1		2	2							1	ung	
Stralford	259	420	85	-		-											103					n	
Trumbull	164	142	- 14		-	/							-						-			aston	
Meston		- 88						,											-		11 1	glow	
Mastport .		3 286						5	1		4	1995			1				-			n	
Willow,	a second	2/3	1000	100				-										-	-			ington	
	7883	9138	1431	7	1	1 11	/	. 7	6	/	6	/	2	2	1		-	-	-			town	-
	~	1			7 7		1	-	7	2	>	2	. 2	>	>				+			ester	
	-		-		•	1		~	1 1	1					r				+	U	cidb.	ury	
				-	-																	-	0
			1			1	1				- 1.								-			1.	sury?
								-			3		-						-				
								1 and											-				1
				2															-				
									,		,			•					-				
	4883	9135	1431	7	11	- 11	1	7	6	1	F	1	2	2	1								

Al Cale 279 335 2 1 171 108 41 1 88 80 119 37 143 131 6 3 119 6724 179 193 2 102/ 106 6 1 83 144 2 2 163 119 95 81 157 281 31 2 510 341 2 3 1 241 95 51 97 167 2 164 238 3 11 130 95 1 441 301 6 20 1 1 295 210 125 283 78 14 42 330 402 81 73 3 174 152 2 171 206 3 391 445 187 9 181 279 5 5129496939265 121 1 4 2 2 2 2 883 9138 91214107 Rep [Connecticut State Archives, RG 6, Certified Voting Records, Vol. 34 Image courtesy of the Connecticut State Library]

5029 4969 392 65 1 20 1 1 4 2 2

Take of Connecticut Office of Secretary of State November 27th A.D. 1878.

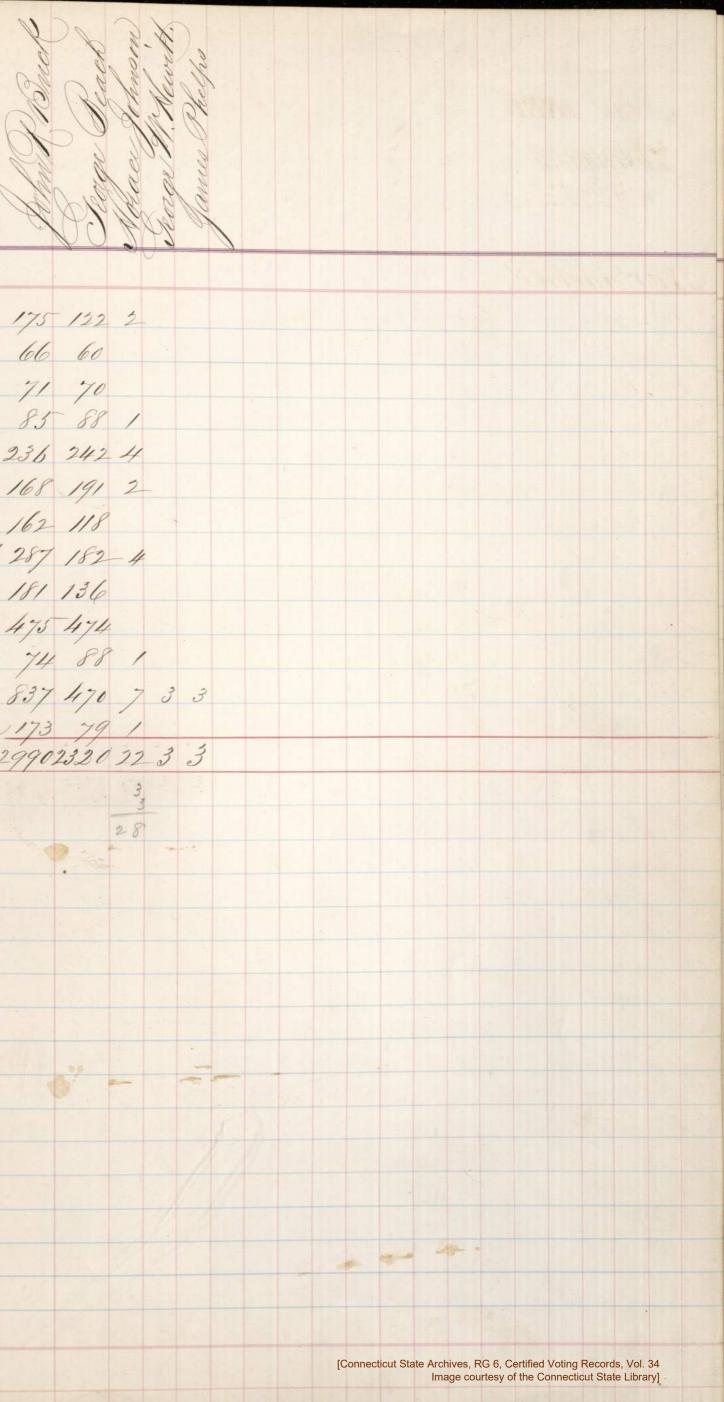
-

Dight Monis Secretary of State

- Edivin ABuch Theasurer Chat Comptroller

[Connecticut State Archives, RG 6, Certified Voting Records, Vol. 34 Image courtesy of the Connecticut State Library]

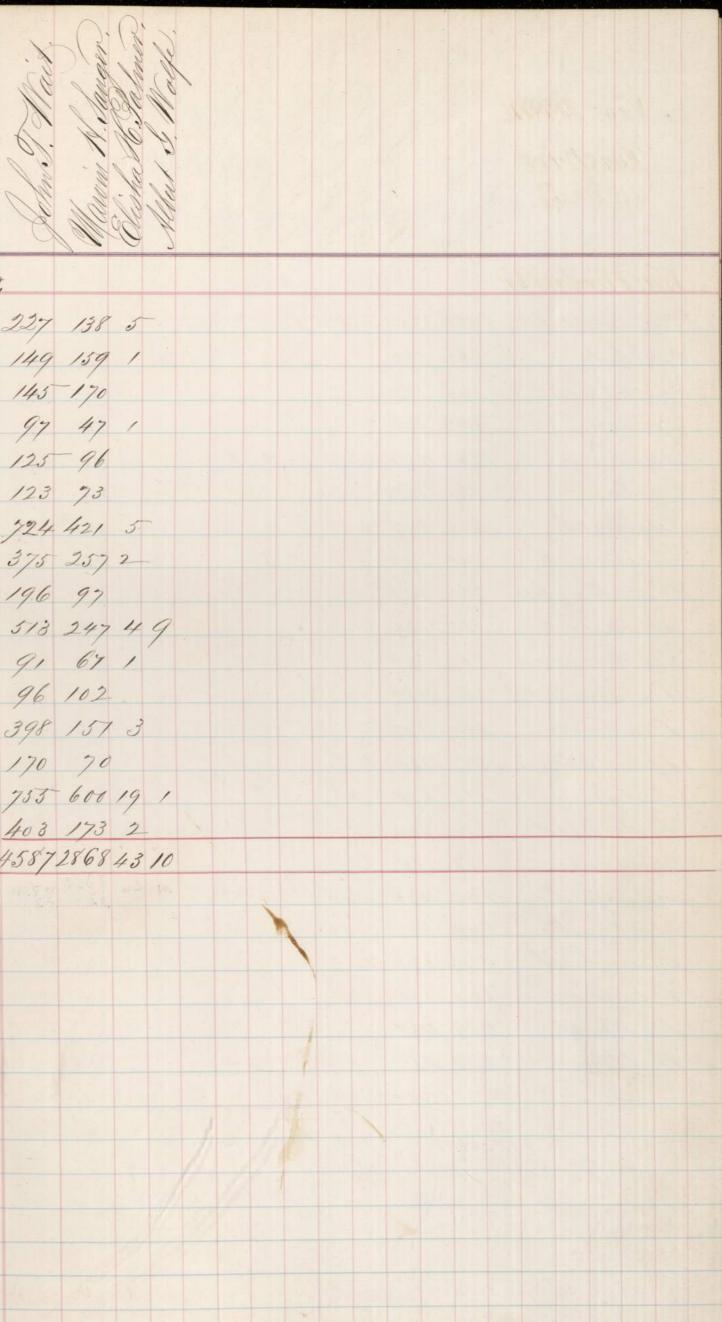
with the for the former of the	10, 1000
Nov. 1880. 2 6 4 1 2	Nov: 1880.
District.	District
Nº 1. Marine State	No. I.
the the the the the	
Martford Co.	Tolland Co.
	Tolland !
Naitford 45924632211 Avon 133 110 7	Andover
Berlin 282 268	Bolton
Bloomfield 141 210 2	Columbia
Distol 603 625 1 2	Coventry 2.
Builington 104 139 1	Ellington 1
Canton 317 220	Albron 1
Cast Granby > 100 113	Manafield 2
Cast Martford: 390 408	Somers 1.
Cast Windsor 326 259 1	Stafford 4
Onfield 734 456 51	Union
Farmington 342 263 1	Cernon 8
Slastonbury 445 389 6 1	Willington 1
Stanby 208 160 3	
Martland. 91 84 1	
Manchester 7244392	- 1. 1. 1. T. 1.
Marlborough 60 38	
New Britain 1463 1314 2 8 Newington 100 99	
Plainville 257 178 1	
Rocky Hill 123 109 1 26	
Simobury 216 200 9 6	
Southington 636 608 16	
South Windsor 212 241 2 1	
Suffield. 468 371 1	
West Wartford 264 140	
Methersfield 262 138 1 2	-
Mindsor 284 292 97	
Methersfield 262 138 1 2 Mindsor 284 292 97 Mindsor Locks 185 271	
14058.12794 33177 1	
14058.12794 33177 1 2990 2320 17048 15714 15114	
1934 239 scattering 1695	
1693	



	Nov. 1880. Nov. 1880. District. Nov. 2. Nov. 2.	Nov. 1880. District No 2.
	New Maven Co.	Middlesex Co.
-	New Haven 1965 5761 9 1 2	Middletown 13
	Beacon Falls. 23 43	Haddam .
	Bethany 118 352	Chatham :
	Branford 444 302 1	Chester ,
	Cheshie 231 280 5	· Clinton ,
	Derby 1182-1158 2	Comwell ,
	Cast Maven 332 416	Durham
	Unilford 286 3.79 2	East Haddam
H	Namden 374 308 4	Oscept. 3
	Madison 170 258	Killingworth 1
	Meriden 1684 2061 9	Middlefield
	Middlebury 47 104	Old Saybrook 1
	Milford 457 384	Portland 3
H	Nangatuck 480 374 3	Saybrook 1 Westbrook
	North Branford 116 155	Testoroon, 1 33
	North Naven 150 215 7	00
	Change 315-396	
	Oxford 146 116 2	
	Prospect 43 84	
	Deymour 231 292 Douthbury 155 175	
	Mallingford 614 425	
	Materbury 214220328 1	
	Wolcoth 56 66	
	Woodbidge, 68 122	
	17829 15941 52 1 2 2 1 3803 4127	-
	3803 4/27 2/633 20068 52	
	Plurality 1564 21632 22	
-	Planality 1434 Majority 1434 20068 20068 21632 20068 21632 22 20068 21632 22 2 58 72 130 58 72 130	
	130	
-		
-		

		0							-	and a		-	-				200	-
	0	how																
12	1º0	100																
di	1 Ne	ul a.	0															
Q,	N.	H																
le la	00	Ø.																
C B	man	in .																
H	de	100																
	1 2	20	-	_		_	_	-		-	_	-		-				
1314	1139	33																The s
317	320	00		5., 1														
510	209			2						1								
210	236	12	-															-
103	239 236 182 197	/																
169	197	3							-									
183	196	1																
129	196 142 435	1																1
266	435	- 3																
	273																	
121	76	-																
	125																	-
	146																	
													-					
	375																	
	235						-											
	131			-									 					
3803	4127	72	_		-		_							-	-			-
51	3,4, -					-												
								121										
																2		
				1														
			41													182		
											E.C.							
	1	23							-	1213	1							

Nov. 1880. District No. 3.		Nov.1880. District Nº 3.
New London Co.	1 de la serie de la ser	Windham Co.
New London 1006 1092 59 13		Brooklyn 2
New Sonaon 1000 1092 07 10 Nouvich 2288 1583 17 26 1 1		Ashford
Bozrah 106 75 1		Canterbury,
Colchester 293 346 22		Chaplin
East Lyme 224 126 2		Castford 1
Franklin 106 30		Nampton 1
Griswold 324 195 3 8		Killingly ;
Groton 609 329 7		Mainfield 3
Lebanon/ 281 148 11		Jompret 1
Ledyard 152 168 2 2 .		Putnam 3
Lisbon 70 80		Scotland
Lyme 141 114 1		Steeling
Montville 307 277 9		Thompson 3
Month florington 295 154 2 3		Voluntown !
Uld Syme 122 180 2		Windham j
Theston 264 343 2		Noodstock 4
Jalem 81 67 3		1
Spraque 96 123 17		B. B.
Stonington 747 607 16 12		
Materford 312 283 4		
<u>7824654016114113</u> 4587 <u>2868</u> 12411 9408 161 141		
12417 9408 161 9408 161		
Plurality 3003		
12411 -10		
maj, - 2644 9408		
976)		



Nov. 1880. District NºA. Fairfield Co. 2931 3358 57 1 Bridgeport Bethel 348 292 3 Brookfield 120 154 Darien 247 184 Danbury 1247 1173 3 71 Caston 165 152 Sanfield + 405 407 6 Freenwich 799 805 3 HOuntington 293 232 Monroe 153-144 New Canaan 318 301 1 New Fairfield 61 132 Newtown 264 532 Nouvalko 1597 1260 1 6 Redding 215-171 Ridgefield 312 209 Shaman 128 80 Stamford 1109 1026 1 15 Stratford 540 382 15 Sumbull 176 170 1 3 Weston 101 130 Westport 289 460 Wilton 237 210 12077 11.964 13 99 1 10 1 6091 5670 181,68 17634 Plurality 5-34 13 24 99 204 10 11 124 131 255 Qualting maj - 279

Nov. 1880. District. Nº 4 Litchfield Co. Sitchfield 342 374 Barkhamsted 143 171 10 Bethlehem 95 87 Midgewaler 56 132 Ognaan 185-100 2 Colebrook 103 129 5 Cornwall 254 127 Joshen 117 106 4 Nanvinton 152 88 3 Kent 179 194 Morris 76 102 New Nartford 314 236 5 new Milford 407 584 1 1 North Canaan 140 208 2 Morfolk 181 113 Mymonth 297 221 4 Roybury 105 151 Salisbury 338 431 5 17 Sharon 252 319 Shomaston 408 240 3 8 Jourington 452 341 / 1 Marren 106 581 Washington 188 186 Waterbown 282-198 1 Winchester. 606 549 1 51 loodburn, 313 225 3 6091 5670 24/04 1 1 1

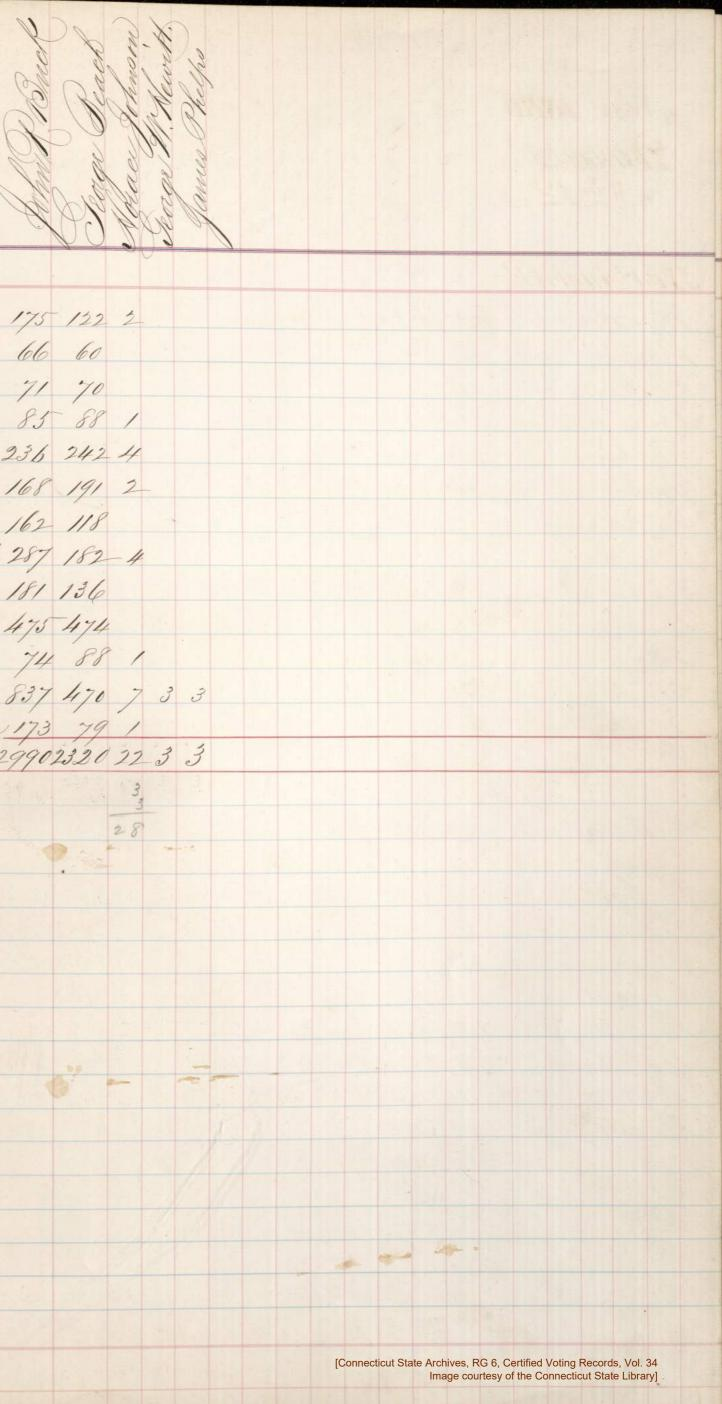
State of Connecticuts Office of Secretary of State. Hovember 17th 1. 1880.

David Tonance Secretary of State.

Taumasly Barton Treasurer. AnnangAorand Comptroller.

[Connecticut State Archives, RG 6, Certified Voting Records, Vol. 34 Image courtesy of the Connecticut State Library]


M. M. M.	
Nov. 1880. 2 200 200	Nov: 1880.
District.	District
Nº 1.	No. I.
the for the for the it	
Martford Co.	Tolland Co.
	Tolland ,
Naitford 45924632211 Avon 133 110 7	Andover
Bulin 282 268	Bolton
Ploomfield 141 210 2	Columbia
Dristol 603 625 1 2	Coventry 2
Builington 104 139 1	Ellington 1
Canton 317 220	Hebron
Cast Granby 7100 113	Manefield ?
Cast Martford: 390 408	Somers 1
Cast Windsor 326 259 1	Stafford 4
Onfield 73445651	Union
Farmington 342 263 1	Vernon 8
Slastonbury 445 389 6 1	Willington -
Granby 208 160 3	E7
Martland, 91 84 1	
Manchester 7244392 Martborough 60 38	1.4.4.7*
New Britain 14631314 2 8	
Newington 100 99	
Plainville 257 178 1	
Rocky Hill 123 109 126	
Simobury 216 200 9 6	
Southington 636 608 16	
South Windsor 212 241 2 1	
Suffield. 468 371 1	
West Waitford 264 140	A-
Methersfield 262 138 1 2	-
Methersfield 262 138 1 2 Windsor 284 292 97 Mindsor Locks 185 271	
Mindsor Locks 185 271	
Mindsor Locks 185 271 14058.12794 33177 1 2990 2320 17048 15714 1934	
17048 15714	
1934 239 Scatterin 1695	



	Nov. 1880. Nov. 1880. District. Nov. 2. Nov. 2.	Nov. 1880. District No 2.
	New Maven Co.	Middlesex Co.
-	New Haven 1965 5761 9 1 2	Middletown 13
	Beacon Falls. 23 43	Haddam .
	Bethany 118 352	Chatham :
	Branford 444 302 1	Chester ,
	Cheshie 231 280 5	· Clinton ,
	Derby 1182-1158 2	Comwell ,
	Cast Maven 332 416	Durham
	Unilford 286 3.79 2	East Haddam
H	Namden 374 308 4	Oscept. 3
	Madison 170 258	Killingworth 1
	Meriden 1684 2061 9	Middlefield
	Middlebury 47 104	Old Saybrook 1
	Milford 457 384	Portland 3
H	Nangatuck 480 374 3	Saybrook 1 Westbrook
	North Branford 116 155	Testoroon, 1 33
	North Naven 150 215 7	00
	Change 315-396	
	Oxford 146 116 2	
	Prospect 43 84	
	Deymour 231 292 Douthbury 155 175	
	Mallingford 614 425	
	Materbury 214220328 1	
	Wolcoth 56 66	
	Woodbidge, 68 122	
	17829 15941 52 1 2 2 1 3803 4127	-
	3803 4/27 2/633 20068 52	
	Plurality 1564 21632 22	
-	Planality 1434 Majority 1434 20068 20068 21632 20068 21632 22 20068 21632 22 2 58 72 130 58 72 130	
	130	
-		
-		

		0								and a		-	-				200	-
	0	how																
12	1º0	100																
di	1 Ne	ul a.	0															
Q,	N	H																
le la	00	Ø.																
C B	man	in .																
H	de	100																
	1 2	20	-	_		_	_	-		-	_	-		-				
1314	1139	33																The s
317	320	00		5., 1														
510	209			2						1								
210	236	12	-															-
103	239 236 182 197	/																
169	197	3							-									
183	196	1																
129	196 142 435	1																1
266	435	- 3																
	273																	
121	76	-																
	125																	-
	146																	
													-					
	375																	
	235						-											
	131			-							-							
3803	4127	72	_		-		_							-	-			-
51	3,4, -					-												
								121										
																2		
				1														
			41													182		
		-									B.C.							
	200	23							-		1							

Nov. 1880. District No. 3.		Nov.1880. District Nº 3.
New London Co.	1 de la serie de la ser	Windham Co.
New London 1006 1092 59 13		Brooklyn 2
New Sonaon 1000 1092 07 10 Nouvich 2288 1583 17 26 1 1		Ashford
Bozrah 106 75 1		Canterbury,
Colchester 293 346 22		Chaplin
East Lyme 224 126 2		Castford 1
Franklin 106 30		Nampton 1
Griswold 324 195 3 8		Killingly ;
Groton 609 329 7		Mainfield 3
Lebanon/ 281 148 11		Jompret 1
Ledyard 152 168 2 2 .		Putnam 3
Lisbon 70 80		Scotland
Lyme 141 114 1		Steeling
Montville 307 277 9		Thompson 3
Month florington 295 154 2 3		Voluntown !
Uld Syme 122 180 2		Windham j
Theston 264 343 2		Noodstock 4
Salem 81 67 3		1
Spraque 96 123 17		B. B.
Stonington 747 607 16 12		
Materford 312 283 4		
<u>7824654016114113</u> 4587 <u>2868</u> 12411 9408 161 141		
12417 9408 161 9408 161		
Plurality 3003		
12411 -10		
maj, - 2644 9408		
976)		



Nov. 1880. District NºA. Fairfield Co. 2931 3358 57 1 Bridgeport Bethel 348 292 3 Brookfield 120 154 Darien 247 184 Danbury 1247 1173 3 71 Caston 165 152 Sanfield + 405 407 6 Freenwich 799 805 3 HOuntington 293 232 Monroe 153-144 New Canaan 318 301 1 New Fairfield 61 132 Newtown 264 532 Nouvalko 1597 1260 1 6 Redding 215-171 Ridgefield 312 209 Shaman 128 80 Stamford 1109 1026 1 15 Stratford 540 382 15 Sumbull 176 170 1 3 Weston 101 130 Westport 289 460 Wilton 237 210 12077 11.964 13 99 1 10 1 6091 5670 181,68 17634 Plurality 5-34 13 24 99 204 10 11 124 131 255 Qualting maj - 279

Nov. 1880. District. Nº 4 Litchfield Co. Sitchfield 342 374 Barkhamsted 143 171 10 Bethlehem 95 87 Midgewaler 56 132 Ognaan 185-100 2 Colebrook 103 129 5 Cornwall 254 127 Joshen 117 106 4 Nanvinton 152 88 3 Kent 179 194 Morris 76 102 New Nartford 314 236 5 new Milford 407 584 1 1 North Canaan 140 208 2 Morfolk 181 113 Mymonth 297 221 4 Roybury 105 151 Salisbury 338 431 5 17 Sharon 252 319 Shomaston 408 240 3 8 Jourington 452 341 / 1 Marren 106 581 Washington 188 186 Waterbown 282-198 1 Winchester. 606 549 1 51 loodburn, 313 225 3 6091 5670 24/04 1 1 1


State of Connecticuts Office of Secretary of State. Hovember 17th 1. 1880.

David Tonance Secretary of State.

Taumasly Barton Treasurer. AnnangAorand Comptroller.

[Connecticut State Archives, RG 6, Certified Voting Records, Vol. 34 Image courtesy of the Connecticut State Library]

Nov. 1882. District Nº1.	Williams W. Caton,	John R. Buck,	Allowouth M. Thelps.	Thillo W. Thompson.	U. W. Calow	Stiles W. Thompson	Win Calon	Odward M. Worth.	C. R. Lyon	Sen S. Dennig.	Land J. allowarth.	Charles O. Mutchell	C.M. Whelps,	Thild W. Thomson						Nov. 1882. District No. 1. Tolland C.	1
Hartford Co.			2									-						-		1	
	4876	3627	110	9							-	154	10			-				Jolland.	1
Martford . Avon	102										-	-				Ne				Andover.	
Berlin	245				1											-				Bolton ,	12
Bloomfield																	13	-		Columbia	
Bristol	653	569	1		1	2			-			-							10	Coventry	2
Burlington		73									*							-		Ollington	1.
Canton	204	290																		Hebron	/
East Hanby	98	8.4		2	-				1.14										-	Mansfield	1.
East Naitforde	370	322	-		2.4.1		/		-								1 2000	-		Somero.	1-
CastWindsor		250										-		-		-		-		Stafford)	1/2
Cufield	414			121			1.01				-		-						1000	Union	
Farmington									-			-	/							Vernon	5
Hastonbury				5											1			1		Willington	
Franky	146	197	/												-		17				2.
Hartland	89	93				-							-				¥	-			
Manchester					2						TT .		-	10			+ 1	-			
Martburough													1	1							
Mero Britain				1		-		1	1				-/	4			-				
Newington								4 4 4		1								-			
Plainville	168	219	11	4					310									-	1		
Rocky Hill	99	110	4								h								1		
Simsbury											2		X						1		
Southington					1														+		
South Windson Suffield				4							1								-		
West Kartford																			1.		
Wethersfield		- 221										1									
Mindsor	27	2 21	6	4			1				1	-	1							20236	2
Windson Locks.	22	19.	5-1	N				Y	1				-	-					-		
		1		2 23	3	2	1	1	. ,	. ,	. 3	1	1	4		1778					
14740 24047	1266 207 1474	7 242	17 25	13.																	
pluralis 693			X																5		
Maj 440	12663	1162.	213	23	3	24	1	1	1	1	3	1	1	4							
		The second second																- And		and the second se	ALL DE LES

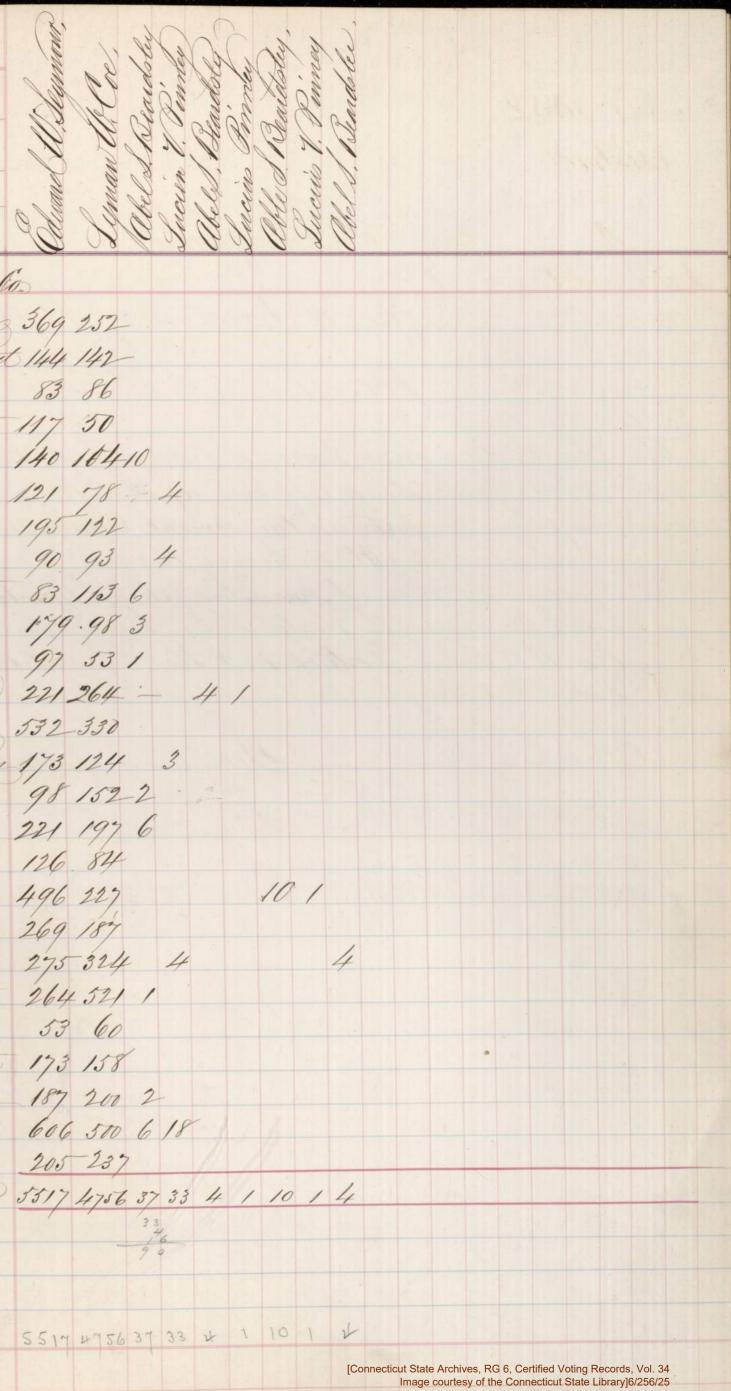


Nor 1882, District No. 2.	Charles S. Mitchell	Connel OW Crain P.	William G. Butter	Olio J. Range	Umi 13. Backer,	Luconel. Jimin	D. C. Meriain fr.	Canal Ollerion	Wm D. I Jutter,	Scattering .	S. C. Manne,	Luther M. Chillenden	7. S. Malum.	adward M. Seymon	ami 12, Baker	George Manon.	Metchel	ammi 1 Seatter,	Willemme Building		Nov: 1880. District. Nº 2
New Haven C	0														5.2						Middleser C?
New Navin	7213	5321	1 53	~	4	2.	2	2	2	27	1				1						Middlelown I
Bracon Falls.	/	66								/							5				Haddam ;
	99							2			1										Chatham 2
	351				29								-								Chester 1
Cheshie	193				1				2			17	-	2							Clinton 1.
	1087			2						*	1		1	1	-					-	Comorle 1
Cast Maven		97			1											-					Durham
Juilford		313		6	/			1		122		3	1					2		:	East Naddam?
Hamden	323	237	1	12							-									_	Esses :
Madison		<i>1</i>									-		3								Millingworth 1
Meriden					-9-			11						_	55	-1	/				Middlefield
Middlebury				/												2					Old Daybrook
Milford		1		6												1		1			Portland
Naugatuck	397	383		2	93			T											2		
notet Branford	79	116	2														16				Daybroot 3
North Marra	120	170	6	13														-			03
Quange	300	321	,																	-	
Orford	133	102	-	1																	
Prospect	36	63		1.3																-	
Sumour	198	278	~	7		-									1.						
Southbury	156																			-	
Mallingford	440	340	6	1				180					1					1		-	
Materbury	2054	6 1739	9	20			-							1		-			14.	1	
Nolcott	. 53	3 60	1		1							-	1.13								
Woodbidge	43	5 82	2						1					-					-	-	
	1601	6 1400	853	-127	128	2	2	16	2	27	2	17	1	1	56	1	1	1	2	1	
55 127 128 2	330	9 352	22				4						181								
,2	330	5-1753	30	1.57		14	1													-	
12 27 plane	442				1		1		188											-	
15 maj:	1353	3																5.7		-	XI ENT
442	16016	14:005	8 55	12-	128	2	v	16	2	27	2	17	1	1	56	1.	ŀ	١	2	1.	20 B. J. 6 01- 10131X 3
775			1							1											
										1	1				1				1		

1187 896 54 12 281 207 209 191 100 183 113 183 158 184 1 98 109 2 23 211 325 220 264 2 107 64 61 109 109 128 304 354 P 3 2 94 206 1 57 119 3309 3522 54 12 18 23 1 1 33093522 54 12 18 23 1 1 [Connecticut State Archives, RG 6, Certified Voting Records, Vol. 34 Image courtesy of the Connecticut State Library]6/256/25

Nov: 1880. Nov. 1882 District District Nº 3. Windham Co. New London Co. Peochlyn New Sondon 185 92 7 904 883 75-18 Ashford 106 139 Mourich 1784 1504 34 19 Canterbury 161 112 Boziah 92 68 Chaplin 88 36 1 Colchester 247 314 Gest Lynd 186 97 Castford 116 85 Franklin Mampton 89 60 83 34 Hillinghy 599 375 7 Hainfield 299 234 8 1 Shiswold 219 178 2 7 Hainfilld Ficton 471 435 22 18 Lebanon 225119 15 Sompet 114 78 Sutnam 361 267 7 5 Scotland 85 50 2 Ledyard Sutnam 124 146 1 Labon 49 83 1 Stating 86 64 2 Thompson 287 113 2 Mindham 680 493 29 Lyme 108 103 Montville 256 227 6 North Storington 219 212 Old Syme 91 149 Preston 215 322 2 Moodstock, 328 121 3 3584231968 1 7 215 322 3 Salem 74 52 Agraque 87 128 21 Stochington 537 561 61 6 Toluntown 140 68 2 Materford . 173 222 6298 3908 220 18 28 47 3582 2319 68 9882 8227 plurality - 1655 35842319681 7 6298 5908 220 18 28 27 [Connecticut State Archives, RG 6, Certified Voting Records, Vol. 34 Image courtesy of the Connecticut State Library]6/256/25

Nov. 1882. District No. A:	Edward W. Seyman,	Lyman Millor,	Wheld Bendsley.	Worls d. I tendaley,	Guanville ON domes	Lucins V. Rouney	Colum L. Scopild.	Comeline Mead	abil Seadole.	Colnard S. Seymon	Seymon, 1	Dimarch Coc.							Nov. 1882. District No. 4
Fairfield Co		-													1	1	100		Tritchefield to.
Bridgepat	3066	2315	_													A Arias			Litchfieldo.
Bethel	268					2				1						13			Barkhamsted,
		- 96							1		2					14	1.3		Bethleheno
Brockfield Darien	149	1		1	1					1		2.8					1		Blidgewater 1
Danbury.	984	-		8	1			-					-		-				Canaan, 1
Easton,	90		/		-		19		1	43	1				5			-	Colebrook 1.
Rainfield	272			/	•				23			2010-11							Conwall
Reequich	673				1	8	1	1			-				100				Joshin
Huntington					1.2								-			1		-	Harwinton
Manho							2.04				*		-						Kent .
Mew Canaan																			Morris.
Newsairfield																		-	New Hartford :
Newtown						-			/				22	3.4			1		New Milford I
	921		/	-	-					/	/								North Canaon
Redding				/															Norfolk
Ridgefield		264		4	e		/					1.4					-		Hymouth ?
Cherman	/	122																-	Roxbury 1 Dalisbury 4
Stamford		887		-		12						/							Sharon 2
Aralfuld	347			9	,	1	1						-						Thomaston
Weston		138																1	Forrington
Westport		91 198				13						1							Warren
Wilton	176	/									1	N					100		Washington
-10000	10186	9507	209	12	4 1	20	2	1	1	1	1	1							Watertown
	10100	11	-																Winchester
10186		4756	. 34			1												-	Woodburg
5517 15703	1	4263	5 /	1		12				181	1								0
11/2.63	lurality	-	202		1 2	1													
1440 ps 1440 ps 108800	scut, ity		2025 2002	The second														-	
	-		3 5-2			20									-		1		
A Rolling The second	10186	9507	209	1 22	F 1	20	v	1	1	ı	1	1							
			Nº 1																



State & Connecticut Office of Secretary of States Voormber 27 x 182. Ac the undersigned having canaped the Returns of the presiding Officers of the Electors meetings in towns comprising the several Congressional Districts of this Here hereby declare the following named persons elected Members of the 48th Congress of the United Mates Viz District The 1. Non M. M. Eaton, District No 2. Mon. Charles L. Mitchell District No 3. Hon John J. Mail . District no. 4. Edward W. Sugmon Charles E. Stack Secretary of State. James D. Mith Treasured Whillock J. Batcheller Compholes

[Connecticut State Archives, RG 6, Certified Voting Records, Vol. 34 Image courtesy of the Connecticut State Library]6/256/25

Henry b. Caldwin
Hartford Or
Martford 4571 5304 108 55 Avon 123 106 11 1
Perlin 249 292 15 1
Bloomfield 146 198 7
Pristol 651 683 326
Purlington 101 144 1
Canton 307 249 3 2
East Granby 81 109
Bast Hartford 448 439 1 1
East Winder 300 284 8
Enfield 720 503 138
Aarnington 346 324 5
Glastonbury 402417 12
Granby 198 155 3 1
Hautand 105 85 1 1
Manchester 680 453 931
Mailborough 35 40 2
New Britain 1500 1586 2245
Mewington 107 81
Plainville 239 194 8 24
Rocky Hall 110 118 13
Simsbury 272218 3 6
Southangton 630 658 24 8
South Winder 194213 8
Suffuer 408333 4
Med Heartford 233 132 12
Methersfield 252140 1 4
Minder 317322 23 1 -
Mindew Locker 160 295 1 2
1384514044225303
16589 1628 5 237 400

Avor 1884 District Folland bo. Jolland Andorer Jolton Golton Golton Golton Golton Golton Golton Mansfield Somers Stafford Upnion Venon Vernon Willington

.

-

Puck	Caton	reduced	amund	Paik		Service of the servic	[Cc	onnectic	ut State	e Archiv Imag	ves, RG ge court	6, Cer tesy of	tified V the Co	′oting R nnectic	Records out State	s, Vol 3 e Libra	:4.] iry]	
hav A.	liaw M.	A A Can	rel m. I	J. J. S.														
Ja	P	Alla	Jay	fal	2													
134	122 58	1	7.1	1														
51 85	45 96		3 1 16															
19 165 178	147 99	47	3 4															
273 168	168	2	-10 4															1
412 67 779	137 424 43 587 57 2211	e	3 37															
153	52	12	3	. 1														
	Mala																	
													1					
				1	1	1												
			1															

Kur 1881 - Michelle	Harles 6. Mitchell
New Haven Cor	h. L. B
Dounty.	
New Mayen 8873 6357 149 73	12
Placon Halles 18 62 30	
Bethany 108 39 9 1	
Quanford 409 333 14 3	
Cheshine 226214 25	
Derby 13861480 13 15	
Bait Haven 115 143 2 1	
Juilford 271 341 133	
Manden 335 333 518 Madison 142 225 6	
11	,
Middleburg 41 79 17 Milford 459 380 216	
North Tranford 98 122 1	
North Haven 131 192 29	
Mange 322381 6 7	
Offord 124 111 1	
Prospect. 46 65 5	
Seymour 223360 24	
Southbury 142 160 4	
Walling ford 615 449 413	
Materbury 25462286 5216	
Molcott 53 70	
Woodbidge 63 115	1 2 1
19157 16596 600340 2038 3977 118 212 22505 20573718 552	121
2259520573718 552	

Acov. 1884. District Aco 2. Middleset Middleset Middletown Haddam Chatham Chester Clinton Comments Onomrogell Ourham Gast Waddam Sset Killingworth Middlefield Old Saybrow Gotland Saybrook Weet brook

toholle	m	aldwin)	vurd)				[Co	onnectio	cut Stat	e Archiv Ima	ves, RG ge cour	6 6, Ce tesy of	rtified V the Co	oting R nnectic	ecords ut State	, Vol 3- è Libra	4.] ry]	
had M	and Ma	acad C. O	self a d	0														
Cohan	Men	Men	Sidon						2									
									•			-						
1246				1														
283						-												
206 88	190	7	43															
			6															
144			4 2				-											
151	112	-	5 2	_														
249	353	25	14															
/	298		10															
	69				-													
63									、									
112																		
2 75	372	- 1	4	1														
86 86	229	3	7															
86	124	/	13															
3438	397	7118	2/2	-														
			1															
							1											
		1																
		1	1															
			1															
		198																
12	14																	

Avov. 1884 District New London Lounty. New London 949 1101 39 102 1 Nouvich 2214 14144283 Bozrah 88 64 311 273 18 Colchester 311 273 18 Bast Lyme 185 146 9 Aranklin 82 54 1 278 160 30 5 Griswold Inoton 553 567 25 48 Debanon 264 116 1 12 Ledyard 150 116 2 Libon 60 78 1 Lagane 125104 10 Montville 269 242 8 4 NortheStonington 264 166 6 Old Layone 119 146 1 1 Preston 281 315 3 7 Salem 66 54 Sprague 135 98 34 Stonington 403 680 650 Voluntour 139 56 17 1 Waterford. 204 286 17 1469 6572216378 11700 9258 255 521

Nov. 1884 District No3 Windham Ovunty/ Trooklyn shford anterbury haplin Pastford Nampton Killingly Claimfield Jomfret lutnam Scytland Sterling Shompson Windham Woodstock

llait	Chinson	Vallette	Cooper		[Connecticut State Archives, RG 6, Certified Voting Records, Vol 34.] Image courtesy of the Connecticut State Library]														
Hud. 3	arles S.	mallo.	enbert.	0															
y	10	la	JU.					2								-	_		
	27		10																
201	127	1	8																
112	169	1	4																
	132	2	-																
81	40		3													- 41			
100	88	,	8																
100 102 698 427	62	11	11																
427	257	10	8																
175	- 46	2	-6																
484	296	4	15	-									2						
83	53	- 4	3									e .		13					
100	98	3	8																
343																			
788 359	602	-/	37																
339	160	20	10							-					-				-
42.3	26960	39	143																
												21					12		
																-			
										1									
																-			
					12														
	3.1.1																		
			1																
			E.																
1		1. 11																	
																		-	
																3			

Nov. 1884. Nov 1884 Districto District itchfield Fairfield en County County. itchficed 3745 3306 56 52 1 1 Sudgeport Farfield Parkhamster 401 403 20 Pethlehem Pethel 302 381 7 6 Shookfield 140 119 Sidgewater Danbury Darien Eastm Canaan 1456 1348 56 82 Colebrook 200 218 Cornwall 3 120 134 Greenwich 808 804 12 3 Goshen Harwinton 301 364 1 13 Huntington Kent Monde 116 150 10 mours New Canaan 262310 214 newstauford New Fairfreed 106 79 2 new milford newtown 545 250 3 north Canaan nowalk 1319 1603 29 144 norfolk Reading 139 187 2 Rymouth (idgefied 199 310 1 1 Coloury 78 112 Sheiman 4 Dalisburg Stamford) 11771190 922 Sharow Stratford 451 540 2 6 Fumbull Thomaston 179 158 1 7 Weston foungton 110 95 1 Warren West-port 437273 9 4 2 Washington Willow 198210 5 Watertown 1278912513190400 1 1 1 2 5432 5790 108 202 18522 18373298 602 Winchester Woodbury.

[Connecticut State Archives, RG 6, Certified Voting Records, Vol 34.] Image courtesy of the Connecticut State Library]

400	306		9			
	160					
	102					
	41		2			
	-118					
	106					
221			12			
111						
47				_		
	144					
	64					
	329					
581	/		10			
214			8			
113			13			
235	/		11	4		
126			1			
	295		1			
'	224					
	432		18	-		
	635		4	4	2	-
47	88		1			
(184		6			
185	346		3			
573	635	63	23	1		
175	242	-4	26	-		1
5737	5790	108	202	- 4	2	-
2 1 1 1 1	0.14.15	1	2.9	1	1	
	1213		100			

Connecticut Afice of Secretary of State November 19th 1884. We the undersigned having canvased the geturne of the presiding officers 10f the Clectore meetings in Norons Comprising the several Congressional Districts of this State, hereby declare the following hamed person decter members District No. 1. John A. Suck " " 2 Charles L. Mitchell " " 3 John J. Mait " " 4 Edward W. Seymour. D. Man Insteach Secretary of State Alpeut B. Goodrich Treasurer MIRA Town Comptroller

[Connecticut State Archives, RG 6, Certified Voting Records, Vol 34.] Image courtesy of the Connecticut State Library]

Nov 1886 Nov 1886. District District No. 1-Martford Do. Tolland lo. folland Madford 41844495720115 116 142 Andover Avon 108 11. 87 55 58 5 Solton Berlin 214 268 232 51 67 6 Columbia 80 83 Bloomfield 138 187 16 3 Bristol 628 667 158 Coventry 180 202 30 Surlington 92 141 Ellington 115 161 1 12 4 Rebion Danton 273 241 143 99 14 29 Mansfield Cast Granby 82 95 197 123 1 Somers Cast Nartford 375 379 15 2 152 113 H Stafford Cast Mindsor 252 279 1810 301 368 55 Union 58 49 Enfield 609 455 158 Vanon 676 517 97 81 Tarmington 347 311 17 3 Willington Ilastonbury 387 39.8 4 22 116 59 10 Granby 2240203998261 197 150 2 Hartland 78 74 2 Manchester 546 479 29 68 Marlborough HI 37 2 New Britain 12171688 5100 Hewington 98 88 6 Plainville 210 199 31 Rocky Mill 93 139 15 Semsbury 215 186 226 Southington 541 536 7955 South Mindsor 162 187 12 Suffield 352-255 22 Mest Martford 215 82 # Methersfield 215 119 3 Mindsor 277 332 720 Mindsor bocks 162 281 211 12308 12859280 727 4 2 1 1 [Connecticut State Archives, RG 6, Certified Voting Records, Vol 34.] Image courtesy of the Connecticut State Library]

Nov. 1886 District No. 2

NewHavenbo New Haven 5255 7090457 326 12 Beacon Halls 43 31 35 Sechany 24 90 3 4 Branfold 295 378 23 8 Cheshiro 196 220 23 Derby 13391111 10203 Bast Staven 115-106 1 2 Guilford 315 220 656 Manden 288 267 419 Madieon 198 95 6 Meriden 1620 1791 306180 Milford 327 413 220 327 413 220 naugatuer 223 239 386 12 North Branford 107 78 1 north Staven 145 81 358 Orange 372 323 22 27 Oxford 80 113 9 Prospect 65 39 3 Seymour 244 283 942 Southbury 152 125 Nallingford 393 508 32 Materbury 1986 1989 17272 Nolcott 57 36 57 36 Woodbridge 98 59 19

Edward b.

14010157081529973 12

Nov 1886 District No 2. Middlesex Co. Middletown Haddam Chatham Chester Vinton Cromwell. Durham CaeMaddam Escep Hillingworth Middlefiel Old Saybrook Contand Caybrook/

West brook

. 6 / 9.	1	THE STATE OF
r fin h		
Son in the		
- go the co		AL PORTONICO
and di		
her an		
- y Billing		
da h ha p		
		In the second
880 102480 73		
229 261 20		
122 200 41		
154 95 26		
$\begin{array}{cccccccccccccccccccccccccccccccccccc$		ANT I THE
170 172 2		
111 00 0		
1316 176 2. 19		I Contraction
2414 234 27		
244 234 37 51 96 17		
		The Part of the second
106 46 1836		
139 106 6		
354 224 219		
187 78 24		
106 65 16		
33923022/20363	*	
1022		

Nov 1886 District 203 New London Oo New London 890 874182 nouvich 16821711138 7 Bozrah 80 64 4 Colchester 303 239 23 East Lyme 179 146 16 Manklin 70 03 3 Iniewold 214 204 15 3 Groton 439 488 69 Lebanon 181 106 38 104 116 21 Sedyard Lisbon 48 84 3 Syme 101 97 17 Mantville 259 246 9 March Stonington 219 182 Old & yme 69 136 7 Preston 208 293 12 Salen 72 50 6 Sprague 138 113 4 Stonington 545 669 88 Voluntown 122 67 7 Materford 185 243 83 6108 6179 747 7 3 1

Nov. 1886 District No 3. Mindham Co. 147 111 23 Ashford 77 138 17 Canterbury 109 154 3 Chaplind 62 57 6 Caitford 83 78 11 79 35 4 563 304 47 1 305 254 13 144 7217 37927932 26 32582539319126

Rooklyn Nampton Hillingly Mainfield Comfret Jutnam Scotland 58 4514 Sterling 116 69 11 Thompson 231 181 9 Mindham 642 63879 Woodstock 263 104 33